
ENGINE REMOVAL/INSTALLATION

Remove the bolt and radiator lower stay from the oil pan.



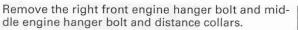
LOWER STAY

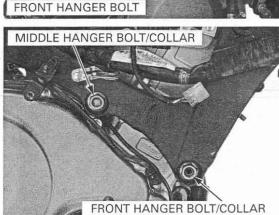
BOLT

MIDDLE HANGER BOLT

Support the engine using a jack or other adjustable support to ease of engine hanger bolts removal.

Remove the left front engine hanger bolt and middle engine hanger bolt.





Remove the rear lower engine hanger nut while holding the hanger bolt.

