FUEL SYSTEM (Programmed Fuel Injection)

Connect the vacuum hoses to the vacuum gauge.

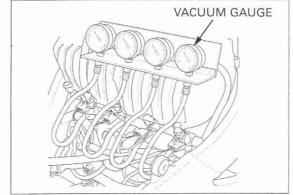
TOOL:

Vacuum gauge set

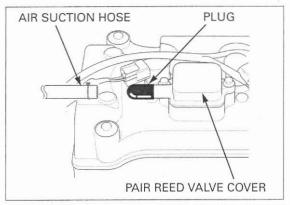
07LMJ-001010B or 07LMJ-001000A

(U.S.A. only)

Connect a tachometer.




Disconnect the PAIR air suction hoses from the reed valve covers, then plug the covers.



Start the engine and adjust the idle speed with the throttle stop screw.

IDLE SPEED: $1,200 \pm 100 \text{ rpm}$



cannot be adjusted, it is the base IAC valve.

The No.1 IAC valve Match each intake vacuum pressure with the No.1 cannot be adjusted. IAC valve.

valve. IAC VALVE VACUUM DIFFERENCE:20 mmHg

