

## REMOVAL

Remove the throttle body (page 6-47).

Remove the bolts and fuel rail/primary injector assembly.



Remove the injectors from the fuel rail.



Remove the seal ring, O-ring and cushion ring.

## INSTALLATION


Apply oil to the new O-ring.

ring, cushion ring and O-ring with new ones as a set.

Replace the seal Install the new seal ring, cushion ring and O-ring, ring, cushion ring being careful not to damage the O-ring.



Install the fuel injectors into the fuel rail, being careful not to damage the O-ring and cushion ring.



Contents Chapter 6 6-55